

BEGINNERS' LESSONS Welcome

Teacher: Douglas Russell Telephone: 021 235 2220 Email: douglaskeithrussell@gmail.com

© Copyright Reserved New Zealand Bridge Inc. 2015



Prepared by Amanda Smith



Strong Opening Bids



Rules up until NOW

- INT opening
- I-level openings 12-19 points
- 2-level openings 6-10 points
- 3-level openings 6-10 points

- 12-14 points

BUT sometimes we have stronger hands (20+ points!)

POINT COUNT	BIDDING
12 – 14	Open INT
15 – 17	Bid a suit then rebid INT
18 – 19	Bid a suit then rebid 2NT
20 – 22	?
23+	?







STRONG OPENING BIDS – 2NT Q82AKQ7A 8 A Q 8

20 – 22 points Balanced hand



STRONG OPENING BIDS – 2NT EXAMPLE



20 – 22 points Balanced hand



RESPONSES TO 2NT (20-22 points)

- PASS \Rightarrow 0-4 points, no GAME
- 3♣/♦ ⇒ 5+ card suit ... forcing
- 3♥/♠ ⇒ 5-card suit ... forcing
- 3NT ⇒ No 5-card major, balanced hand


Opener now chooses 3NT or 4major

Responses to 2NT openers are similar to 1NT openers ... BUT there is no weak option now




Response s to 2NT OPENER

HIM






5+ points Balanced hand





Response s to 2NT OPENER

HIM





5+ points 5-card heart suit





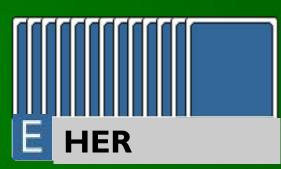
Response s to 2NT OPENER

HIM





5+ points 6-card spade suit





Strong Opening Bids

23+ (balanced)



There are TWO Strong Opening Bids

POINT COUNT	NOTRUMP STRUCTURE
20 – 22	Open 2NT
20+ (distributional)	Open 2

2 is an ARTIFICIAL BID Partner HAS to keep bidding until GAME is reached

(GAME FORCE)

Strong Opening Bids

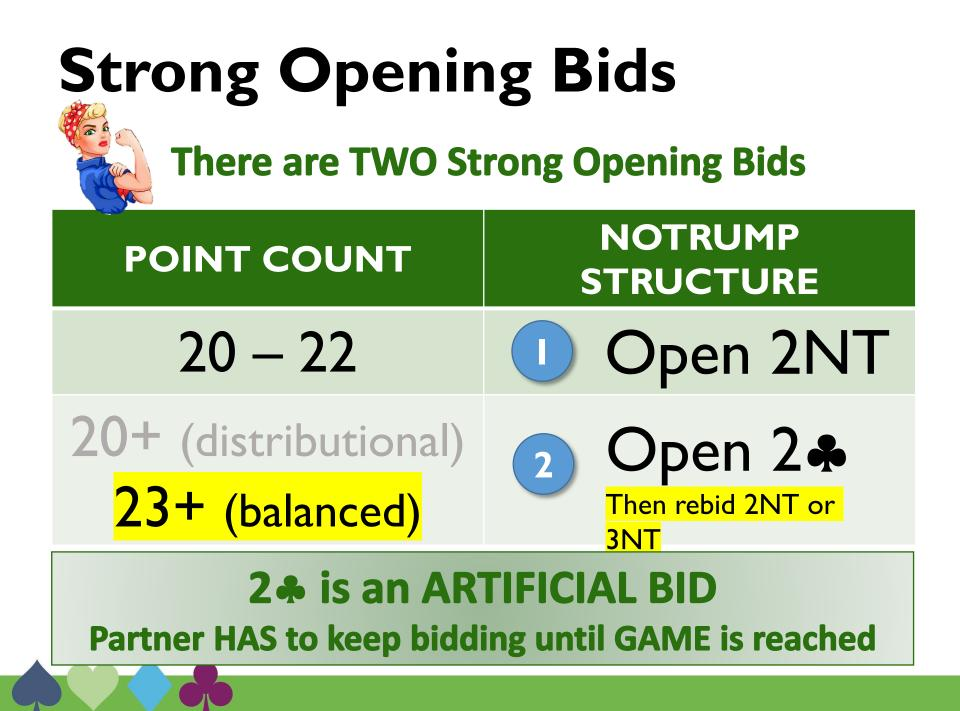


There are TWO Strong Opening Bids

POINT COUNT	NOTRUMP STRUCTURE
20 – 22	Open 2NT
20+ (distributional)	Open 2♣
23+ (balanced)	Then rebid a suit



Open 2 Distributional hand



STRONG OPENING BIDS





Open 2 - Ba

23+ points Balanced hand

RESPONSES TO 2*

- 2 \Rightarrow 0-7 points, any shape
- $2 \neq /$ \Rightarrow 8+ points, 5+ card suit
- **2NT** \Rightarrow 8+ points, balanced hand
- $3 \neq 4 \Rightarrow 8 + \text{ points}, 5 + \text{ card suit}$

The 2 + response is artificial ... it has NOTHING to do with diamonds

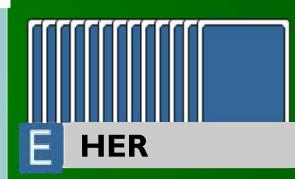


Response s to 2* GAME FORCE



W N E S 2 Pass 2 \bullet 0 - 7 points 2 \bullet is an

ARTIFICIAL BID



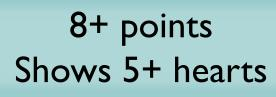


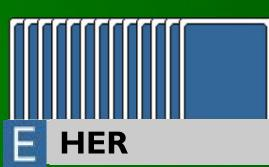
Response s to 2***** GAME FORCE

HIM












Response s to 2***** GAME FORCE







OPENER'S REBIDS AFTER 2♣

- IF partner bids 2 (weak)
 - Bid your own **5-card** suit
 - Bid 2NT (shows 23 or 24 points)
 - Bid 3NT (shows 25+ points)



OPENER'S REBIDS AFTER 2♣

- IF partner bids 2v/2
 - Agree the **FIT** with 3 of the suit
 - Bid 2NT (23 + points) no fit
 - Bid your own suit with 5-card suit



OPENER'S REBIDS AFTER 2

IF partner bids 2NT

- Bid 3♥/3♠ with 5-card suit
- Bid 4 /4 with 6+ card suit
- Bid 3NT with balanced hand
- Bid a minor if none of the above apply



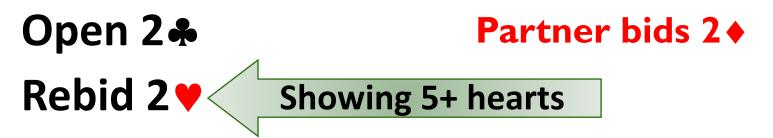
OPENER'S REBIDS AFTER 2♣

IF partner bids 3#/ 3+

- Bid your own MAJOR suit with 5+ in suit
- Bid 3NT with balanced hand
- Raise minor none of the above apply



























BIDDING TO SLAM

• A SLAM needs

tricks

• IF the partnership has 32+ points you MAY have the values for SLAM

You NEED to check that you are not missing TWO aces



ASKING FOR ACES USING 4NT

- 5 \Rightarrow No Aces
- 5 \leftrightarrow \Rightarrow I Ace
- 5 \Rightarrow 2 Aces
- 5 \bigstar \Rightarrow 3 Aces

Count on your fingers ?

ASKING FOR KINGS USING 5NT

After finding out the number of Aces with 4NT, you will either:

- I. Sign off at **5-level**
- 2. Bid Slam (6-level)
- 3. Bid **5NT** asking for Kings (if you are looking for a Grand Slam!)



ASKING FOR KINGS USING 5NT

HOW AM I EVER

GOING TO REMEMBER ALL THIG!!

BRIDGE

BRIDGE

- 6 \Rightarrow No Kings
- 6 \Rightarrow I King
- 6 \Rightarrow 2 Kings
- 6 \bigstar \Rightarrow 3 Kings

Count on your toes ?

Advice from a Grand Master

Believe it or not, your bridge journey in just beginning ! You will discover there is still a lot to learn about the game, but there is no hurry ! Stick to the basics and master what you have learnt in these lessons before trying anything new.

Don't let people tell you what to do. Refer to your lesson notes to reinforce how you should bid and play the hands.

Here is a great quote to help you on your way:

"It's not usually the first mistake that gives you a bad board, it is the second one. You often make the second mistake because you are still focusing on the first one. Don't let one mistake cause another!"

- Robert S Todd

THIS!!

BRIDGE





BEGINNERS' LESSONS Welcome

Teacher: Douglas Russell Telephone: 021 235 2220 Email: douglaskeithrussell@gmail.com

© Copyright Reserved New Zealand Bridge Inc. 2015



Prepared by Amanda Smith